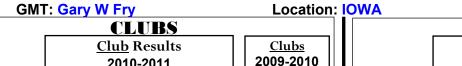
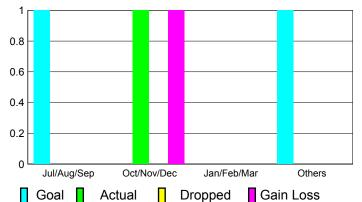
2010-2011 GMT Reports for District (or Undistricted) District 9 SW



Month	New Club Goal	Actual New <u>Clubs</u>	Actual Dropped <u>Clubs</u>	Gain/ Loss of <u>Clubs</u>	Gain/ Loss of <u>Clubs</u>
Jul/Aug/Sep	1	0	0	0	0
Oct/Nov/Dec	0	1	0	1	0
Jan/Feb/Mar	0	0	0	0	0
Apr/May/Jun	1	0	0	0	0
Totals	2	1	0	1	0

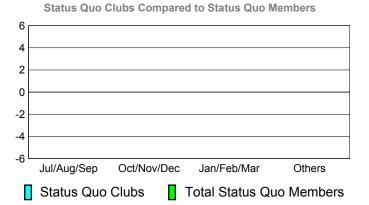
2010-2011

Club Results 2010-2011 Goal, New, Dropped, Gain/Loss



Comparison of Club Gain/Loss **Current Year Compared to the Previous Year** 8.0 0.6 0.4 0.2 0 Jul/Aug/Sep Oct/Nov/Dec Jan/Feb/Mar Apr/May/Jun Current Year Previous Year

YTD Status Quo Clubs 2010-2011

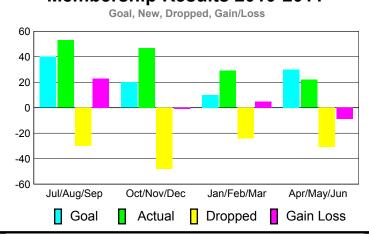


MEMBERSHIP **Membership** Results <u>Membership</u> 2010-2011 2009-2010

GMT CA: 1

Month	Net Memb <u>Goal</u>	Actual New <u>Memb</u>	Actual Dropped <u>Memb</u>	Gain/ Loss of <u>Memb</u>	Gain/ Loss of <u>Memb</u>
Jul/Aug/Sep	40	53	-30	23	5
Oct/Nov/Dec	20	47	-48	-1	-15
Jan/Feb/Mar	10	29	-24	5	-6
Apr/May/Jun	30	22	-31	-9	5
Totals	100	151	-133	18	-11





Comparison of Membership Gain/Loss **Current Year Compared to the Previous Year** 25 20 15 10 5 0 -5 -10 -15 Jul/Aug/Sep Oct/Nov/Dec Jan/Feb/Mar Apr/May/Jun Current Year Previous Year

Gender Comparison 2010-2011

